



The new SA series

The ideal solution for technical applications with reduced weight





Developed for processing techno-polymers applications, the new SA Nozzle Series is the ideal solution for technical applications with reduced weight (> 0.5 g) and thickness for all future challenges.

Main Benefits

- High flow rate: thanks to wide channel section, it's ideal for fast injection even with reinforced or viscous polymers.
- Compact solution: the reduction of the cutout allows a compact seat of the mold and reduces the pitch between 2 adjacent nozzles.
- High pressure resistance: the screwed-in nozzle solution is highly reliable as minimize the possibility of material leakages due to tool machining mistakes or wrong assembly operations.
- High aesthetical quality of the part with reduced weight and thickness: Sa Nozzle series has been optimized to reach the best thermal layout on nozzles ensuring the correct material management. Thanks to gate design is possible to inject components with a weight less than 1 gram and thickness less than 1 mm.
- Developed for techno-polymers: thanks to the special design of the tip and the end ring, the temperature in the gate area is optimized to process techno-polymers with a narrow process window (such as PA66, PBT...)

Field of applications

The solution is for automotive and non-automotive parts: from domestic appliances to electronics components, from technical applications to houseware & gardening.



Technical Features


- Screwed-in solution.
- Available for Open Nozzle and Valve gate. All configurations are available with bushing through the cavity or gate on the cavity.
- Suitable for aesthetic parts, glass fiber and family tools.
- Ideal solution for overmolding, painting & coating.
- Available also for stack mold technology.
- Processable materials: PA6, PA66, PBT, POM, rubber, PP, PE, EPDM, ABS, PS, SAN, PC, PMMA and much more after evaluation of our application engineer experts.

Thermal gate injection

Nozzle cut out	Ø 20 mm
Nozzle lenght	60 ÷ 210 mm
Ø Nozzle channel	Ø 6 ÷ 4 mm
Hot runner manifold	40 mm (cut out 65 mm)
Nozzle-inlet minimum pitch	40 mm
Nozzle minimum pitch	24 mm

Valve gate injection

Nozzle cut out	Ø 20 mm
Nozzle lenght	60 ÷ 210 mm
Ø Nozzle channel	Ø 6 ÷ 5 mm
Hot runner manifold	40 mm (min cut out 120 mm)
Nozzle-inlet minimum pitch	70 mm
Nozzle minimum pitch	37 mm (on manifold) 46 mm (on plate)









Oerlikon HRSflow Italy

Production Plant Headquarter Via Piave, 4 - San Polo di Piave 31020 Treviso Phone +39 0422 750 111 info.hrsflow@oerlikon.com - www.hrsflow.com

24/7 Service Hotline

Phone +39 0422 750 555 service.hrsflow@oerlikon.com

Oerlikon HRSflow China

Production Plant INglass Tooling & Hot Runner Manufacturing (China) Co. Ltd No. 385, Road No. 18, Xiasha, Hangzhou Econ. & Tech. Devel. Area Zhejiang 310018 Phone +86 571 86686900 china.hrsflow@oerlikon.com

24/7 customer service for Asian countries

Phone +86 18858181211 service.china.hrsflow@oerlikon.com

Oerlikon HRSflow USA

Production Plant Oerlikon HRSflow USA, LLC 920 74th Street - 49315 Byron Center, MI Phone +1 616 228 6900 usa.hrsflow@oerlikon.com

24/7 Service Hotline

Phone +1-855-HRS-FLOW (1-855-477-3569) service.usa.hrsflow@oerlikon.com